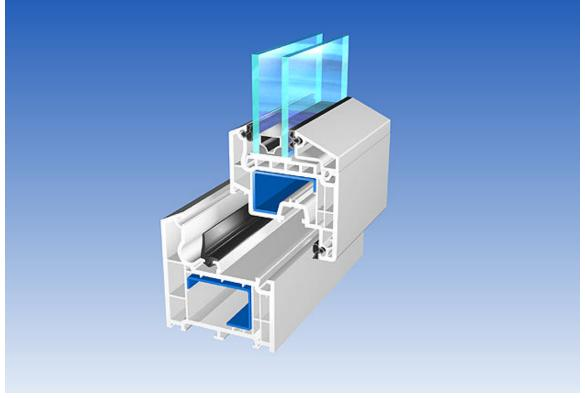
The MD window system was designed in Germany to address the following concerns in the building industry:

- 1. <u>Thermal Insulation</u>: The goal was to have an affordable window system with an U-Value of less then 0.3. Our standard and double glazed windows have a value of 0.28.
- 2. <u>Noise Insulation</u>: By using different glazing laminates, we can offer noise control levels from 32 dB for standard glazing to 42 dB with A 3 glazing and 52 dB with our B 1 glazing.
- 3. <u>Security</u>: With a combination of steel-reinforced extrusions, multi-point locking mechanism and different laminated glazing, we can fabricate windows and doors to specific certified security levels, from burglar proof (A 3) to bullet resistant levels (C 3).

Typical section of MD system



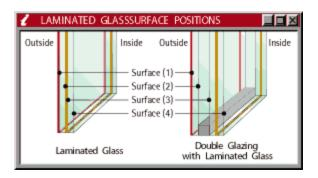
The following two tables show specifications of the most used security levels, the "burglarproof level" <u>A 3</u> and the high impact <u>B 1</u> level.

A 3: U-Value 0.28 Noise Control Value 42 dB, weight of glazing 61 pounds/sq.m B 1: U-Value 0.28 Noise Control Value 52 dB, weight of glazing 97 pounds/sq.m

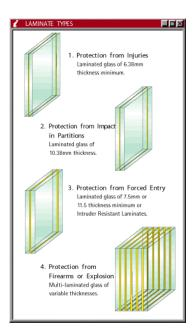
Contracrime Level A	Class of Resistance	Glazing Sin- gle Pane Insulated	СС Туре	Thickness of glass inch/mm	Weight pounds per sq. yard
Single family residences, multi family dwellings in low risk areas	A 1	Single	A 1.15	0,34/8,5	38
		Insulated	A 1.25 WS	0,89/22,5	57
Secluded homes	A2	Single	A 2,15	0,35/9	40
	-	Insulated	A 2,25 WS	0,91 / 23	59
Secluded homes in high risk areas Vacation and weekend homes	A3	Single	A 3,15	0,37 / 9,5	42
		Insulated	A 3,25 WS	0,93/23,5	61
All high risk residences	DH 4	Single	DH 4,15	0,43 / 11	42
		Insulated	DH 4,25	0,97 / 24,5	61

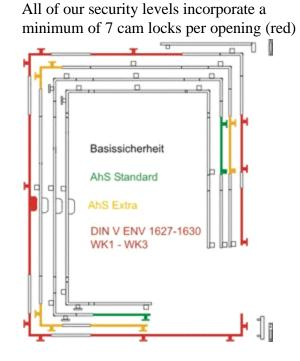
Contracrime Level B	Class of Resistance	Glazing Sin- gle Pane Insulated	CC Type	Thickness of glass inch/mm	Weight pounds per sq. yard
Exclusive Homes, Parts of Shopping Malls, Photo and Video stores, Drug Stores	B 1	Single	B 1.14	0,71 / 18	79
		Insulated	B 1.23 WS	1,26 / 32	97
Museums, Art Galleries, Psychiatric Institutions, Abortion Clinics	B2	Single	B 2,15	0,95 / 24	102
		Insulated	B 2,26 WS	1,5/38	121
Data Centers, Jewelers, Energy Plants, Prisons, Banks	83	Single	B 3,19	1,1/27	108
		Insulated	B 3,31 WS	1,62 / 41	126

The right side picture shows a typical A 3 glazing



Different lamination levels

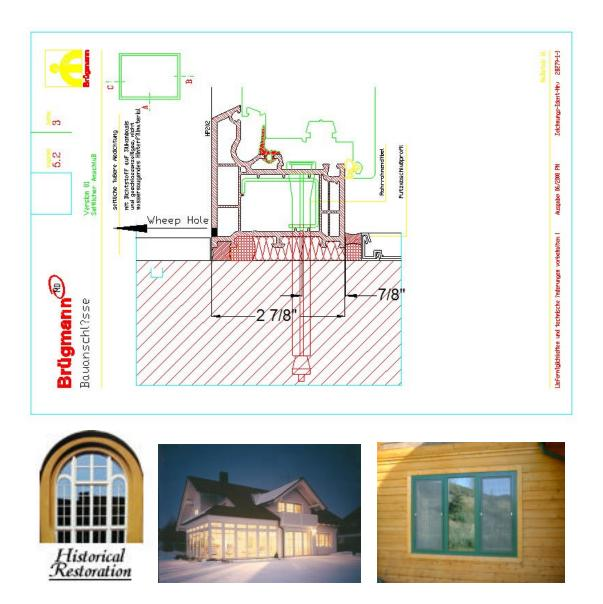




The MD window and door system uses exclusively Tilt & Turn opening mechanism: A 90-degree turn of the handle opens the window like a casement, for easy egress/regress and also for easy cleaning. Another turn of 90 degree will tilt the window inside on top. This allows for superior ventilation while still providing a measure of security and also keeping rain out.



Typical installation detail: Note the hardened steel bolts used to mount the frame to the substrate. After installation, all units are also completely sealed with high-grade Polyurethane Foam, thus maintaining a solid thermal & sound barrier.



For more information, please visit our website at: <u>www.swissshade.com</u>

Or call us for a catalog at: 520 822 1982 Fax: 520 822 1649